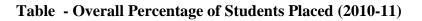
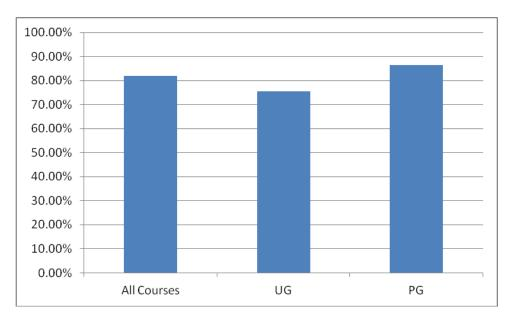
Placement Statistics for Academic Year 2010 – 11

UG & PG Courses

All Courses	No. Registered	No. Placed	Percentage
UG & PG	1500	1230	82.00%
UG	643	486	75.58%
PG	857	744	86.50%





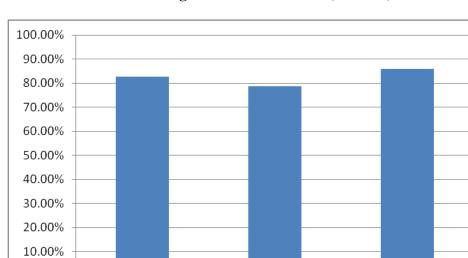
Placement Statistics for Academic Year 2011–12

UG & PG Courses

0.00%

All Courses

All Courses	No. Registered	No. Placed	Percentage
UG & PG	1580	1305	82.59%
UG	713	561	78.68%
PG	867	744	85.81%



UG

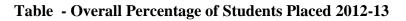
PG

Table - Overall Percentage of Students Placed (2011-12)

Placement Statistics for Academic Year 2012–13

UG & PG Courses

All Courses	No. Registered	No. Placed	Percentage
UG & PG	1484	1243	83.76%
UG	654	535	81.80%
PG	830	708	85.30%





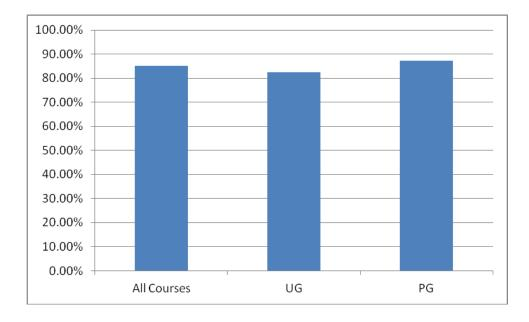
Placement Statistics for Academic Year 2013–14

(as on Sept 30th 2014)

UG & PG Courses

All Courses	No. Registered	No. Placed	Percentage
UG & PG	1746	1486	85.11%
UG	800	660	82.50%
PG	946	826	87.31%

Table 3 - Overall Percentage of Students Placed 2013-14



Placement Statistics for Academic Year 2014–15

(as on May 26th 2015)

UG & PG Courses

All Courses	No. Registered	No. Placed	Percentage
UG & PG	1843	1555	84.37%
UG	857	677	78.99%
PG	986	878	89.05%





Highest Packages Offered (2014-15)

Organisation	CTC Per Annum in Rs	Course/s
CISCO	11.5 Lakhs	MBA Marketing
Futures First	9 Lakhs	MBA Finance & BCom
		Hons
ICICI Bank	6.5 Lakhs	MBA Financial Mgmt.
DE Shaw	8 Lakhs	BCom Hons
Oracle	6 Lakhs	MA English & MS Comm
Godrej Properties	6 Lakhs	BBM & BCom
UBS Verity	5.83 Lakhs	BCom Hons, BA & BBA
Thomson Reuters	5 Lakhs	MA Economics
Societe Generale	4.5 Lakhs	MBA Financial Mgmt.
MPhasis	4.5 Lakhs	MBA Financial Mgmt.
Deloitte	4.2 Lakhs	BCom
Robert Bosch	4 Lakhs	MCA

Top Recruiters (2014-15)

Organisation	Number of Offers	Course/s
Ernst & Young	95	All UG & PG
TCS BPO	58	All UG
KPMG	51	All UG
Goldman Sachs	39	All UG & PG
Amazon	39	All UG
Deloitte	28	BCom & BA Eco Hons
Wipro	29	BCA & BSc
TESCO	20	All UG